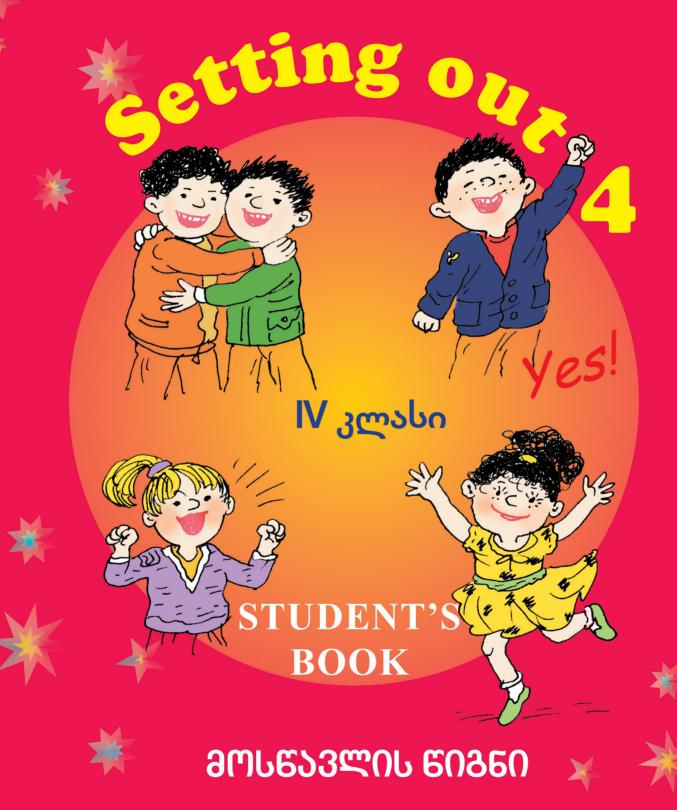
# **English for junior schools**



ტატიანა ბუკია



## Contents

| UNIT 1         | On holiday and at home          | 4   |
|----------------|---------------------------------|-----|
| UNIT 2         | I can do it!                    | 9   |
| UNIT 3         | Morning at home                 | 13  |
| UNIT 4         | Where do they live?             | 17  |
| UNIT 5         | My School                       | 22  |
| UNIT 6         | <b>Buying presents</b>          | 26  |
| UNIT 7         | A birthday party                | 31  |
| UNIT 8         | Where were you?                 | 36  |
| UNIT 9         | Getting around                  | 40  |
| UNIT 10        | What did you do?                | 45  |
| UNIT 11        | Last Sunday                     | 50  |
| UNIT 12        | Were you late for school today? | 54  |
| UNIT 13        | How are you? I'm not very well  | 58  |
| UNIT 14        | What do you know about animals? | 62  |
| UNIT 15        | How big is it?                  | 66  |
| UNIT 16        | What are they doing?            | 70  |
| UNIT 17        | Do you have a pet?              | 74  |
| <b>UNIT 18</b> | I'm sorry                       | 78  |
| UNIT 19        | Things we use every day         | 82  |
| UNIT 20        | Shapes and sizes                | 86  |
| UNIT 21        | The weather and the seasons     | 90  |
| UNIT 22        | The best times                  | 94  |
| UNIT 23        | A party in the gym              | 98  |
| UNIT 24        | Goga's holidays                 | 102 |
| Vocabulary     |                                 | 106 |

სამუშაოდ გამოიყენე შენი რვეული. მიმართე ენის დაუფლების წლობით ნაცად გზას: წიგნის ყველა დავალება გადაიწერე რვეულში და იქ შეასრულე. შენც უკეთ დაგამახსოვრდება და წიგნიც დაცული იქნება.

დავალებების პირობითი ნიშნები:



მოისმინე



წაიკითხე



ილაპარაკე




დაწერე



## On holiday and at home

1. Which picture? Listen and choose Pictue A or Picture B.

A boy and a girl are drinking some juice. Picture B!





2. Tell me about... What can you say about the pictures?

Tell me about a girl in picture A.

A girl is riding a horse.

Tell me about a boy and a girl in picture B.

A boy and a girl are watching TV.

3. Which word? Look at the pictures, listen to the teacher and write in your copybook one of these words for each sentence: 1 - b

#### Picture A

a. riding b. swimming

#### Picture B

a. watching b. drawing

c. eating

- 1. A boy is \_\_ in the sea.
- 2. A girl is a horse.
- 1. A boy is \_\_an apple.
- 2. A boy and a girl are \_\_ TV.
- 3. A girl is \_\_ a picture.

4. Look at the pictures and write in your copybook one of these words for each space: <u>1 - boy...</u>

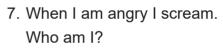
boy boys girl girls is are

- 1. A \_\_ and a \_\_ \_ playing volleyball. 2. Two \_\_ \_ walking on the beach.
- 3. A \_\_ \_ talking on the phone. 4. A \_\_ and a \_\_ \_ drinking some juice.


#### 5. Who am I? Find the picture and write the name: 1- Eka




- 1. When I am happy I clap my hands. Who am I?
- 2. When I am sad I cry. Who am I?
- 3. When I am happy I jump. Who am I?
- 4. When I am angry I shout.
  Who am I?
- 5. When I am sad I go to bed.
  Who am I?
- 6. When I am happy I laugh. Who am I?



- 8. When I am angry I stamp my feet. Who am I?
- 9. When I am sad I talk to my mother. Who am I?





## 6. Right or wrong?

Look at the pictures and write Yes or No for each sentence:

#### 1 -Yes 2 - No

- 1. Eka screams when she is angry.
- 2. Eka jumps when she is happy.
- 3. Tamuna goes to bed when she is sad.
- 4. Tamuna stamps her feet when she is angry.
- 5. Gela talks to his mother when he is sad.
- 6. Gela laughs when he is happy.

